# Motor Control and Protection

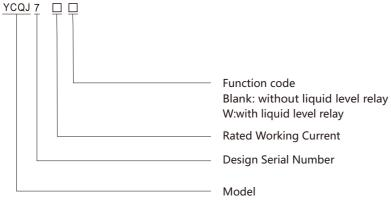
### **YCQJ7** Motor Controller

#### 1. General

YCQJ7 series motor controller (hereinafter referred to as controller) is mainly used in circuits with a frequency of AC 50Hz (or 60Hz), a rated operational voltage of up to 380V and a rated control power of up to 18.5kW (current up to 38A) to control the direct start and stop of water pumps ormotors, provide motors with overload and phase failure protection, and realize automatic liquid level control for civil water towers and reservoirs. This product is not applicable to the liquid level control of low-conductivity liquids, such as oil, purified water, inflammable and explosive chemical liquids and high-density sewage.

Standards:IEC 60947-4-1.

### 2. Type designation



### 3. Operating conditions

- 3.1 Altitude: the altitude of the mounting location should not exceed 2000m;
- 3.2 Ambient temperature: -5°C~+40°C, and the average temperature in 24h should not exceed +35°C;
- 3.3 Atmospheric conditions: The relative air humidity at the mounting location should not exceed 50% at the maximum temperature of +40°C. The relative humidity may be higher at lower temperatures. Special measures should be taken if condensation occurs on the product occasionally due to temperature variation;
- 3.4 Pollution degree: 3;
- 3.5 Installation category: Ⅲ;
- 3.6 In places where there is no significant vibration or impact;
- 3.7 In non-explosive media that do not contain a sufficient amount of gas or dust to cause metal corrosion or insulation failure;
- 3.8 In places where rain and snow protection is provided;
- 3.9 The inclination from the vertical plane should not exceed 5°.

### 4. Technical data

4.1 Main data and technical characteristics

	Туре	Conventional heating current (A)	Max. rated power (kW)		- Model of matching - AC contactor	Model of matching	Setting current	Number of turns of protector (turn)
			AC-3					
			380V	220V	Accontactor	inotor protector	range (A)	protector (turn)
	YCQJ7 0.72A~2.4A	2.4	1.1	0.55	CJX2s-09	JD-8/0.5A~5A	0.72~2.4	5
	YCQJ7-W 0.72A~2.4A							
	YCQJ7 3.5A~11A	12	5.5	3	CJX2s-12	JD-8/2A 20A	3.5~11	1
	YCQJ7-W 3.5A~11A							
	YCQJ7 10A~16A	16	7.5	4	CJX2s-18	JD-8/2A~20A	10~16	1
	YCQJ7-W 10A~16A							
	YCQJ7 20A~25A	25	11	5.5	CJX2s-25	JD-8/20A~80A	20~25	1
	YCQJ7-W 20A~25A							
	YCQJ7 30A~38A	38	18.5	9	CJX2s-38	JD-8/20A~80A	30~38	1
	YCQJ7-W 30A~38A							

#### **Motor Control and Protection**

### **YCQJ7 Motor Controller**

- 4.2 Rated control supply voltage Us: AC220V, AC380V.
- 4.3 Degree of protection of enclosure: IP55.
- 4.4 Protection characteristics of the controller.
- 4.4.1 Phase failure protection characteristics of the controller: In case of failure of any phase of the three-phase main circuit passing through the center hole of the motor comprehensive protector in the controller, the motor comprehensive protector operates for a period of ≤5s.
- 4.4.2 Overload protection characteristics of the controller under balanced three-phase load.

N	ο.	Setting Current multiple	Operation time		ime	Starting conditions		
	1	1.05	No operation within 2h  Operation within 2h			Cold state start		
2	2	1.2				Start after No.1		
3	3	1.5	Tripping class	30	≤12min	Start after applying a 1.0 times setting current for 2h		
4	4	7.2	Tripping class	30	9s <tp≤30s< th=""><th>Cold state start</th></tp≤30s<>	Cold state start		

- 4.5 Down-lead distance of liquid level control electrode: 200m max.
- 4.6 Mounting type: installation type.

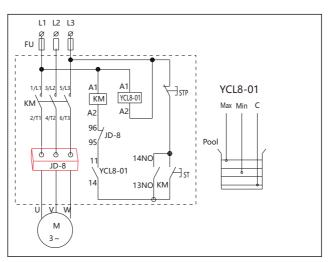
#### 5. Features

The controller consists of a CJX2s series Ac contactor, a JD-8 series motor comprehensive protector and an YCL8 liquid levelrelay in a protective enclosure and is divided into two types, with liquid level relay and without iquid level relay. Products with iquid levelrelay are used to control the start and stop and automatic pumping and drainage of water pumps and provide and stop and automatic pumping and drainage of water pumps and provide overload and phase failureprotection. Products without liquid level relay are used to control the start and stop of motors and provide overload and phase failureprotection.

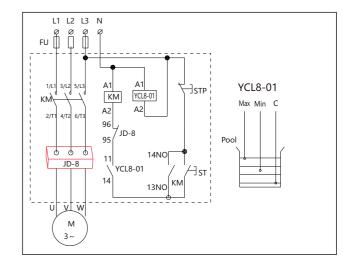
Setting of the motor comprehensive protector in the controller is required before it is connected and put into use.

#### 6. Wiring diagram

a. Connection diagram of YCQJ7-W in case both the control circuit voltage and the main circuit voltage are AC380V



b. Connection diagram of YCQJ7-W in case the main circuit voltage is AC380V and the control circuit voltage is AC220V

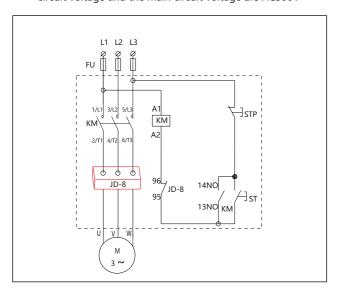


C

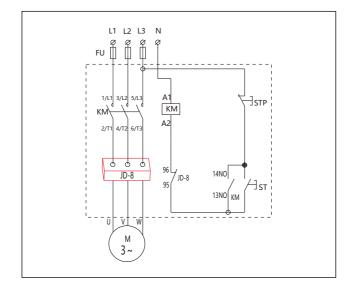
### **Motor Control and Protection**

## **YCQJ7 Motor Controller**

c.Connection diagram of YCQJ7 in case both the control circuit voltage and the main circuit voltage are AC380V



d.Connection diagram of YCQJ7 in case the main circuit voltage is AC380V and the control circuit voltage is AC220V



### 7. Overall and mounting dimensions (mm)

